
# 신분증 촬영 가이드

### BLUECUBE





# 제출자료

# 1. 프로그램 가입 확인증명서 (아래중 하나 선택, 앞/뒷면 촬영)

- O CalFresh, Food Stamps or Supplemental Nutrition Assistance Program (SNAP)
- Medicaid/Medi-Cal
- Women, Infants and Children Program (WIC)
- California Income Requirements
- Federal Public Housing Assistance or Section 8
- Low Income Home Energy Assistance Program (LIHEAP)
- National School Lunch Program's free lunch program (NSLP)
- Supplemental Security Income (SSI)
- Temporary Assistance for Needy Families (TANF)
- California Work Opportunity and Responsibility to Kids (CalWORKs)
- Welfare-to-work (WTW)
- O Greater Avenues for Independence (GAIN)
- Federal Veterans and Survivors Pension Benefit Program

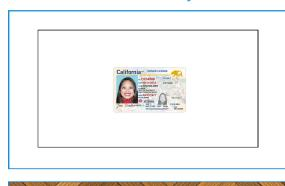
## 제출자료

**2.** 신분증 (아래중 하나 선택, 앞/뒷면 촬영)

- 운전면허증 (U.S. Driver's License)
- 연방/주정부/군 발행 신분증 (U.S. Government, Military, State issued ID, which includes DOB or SSN)
- 여권 (U.S. Passport)
- 외국여권 (Foreign Passport)
- 시민권증명서/귀화증명서 (Certificate of U.S. Citizenship or Certificate of Naturalization)
- 영주권 (Permanent Resident Card)
- 전역증명서 (Military Discharge Documentation-DD214)
- 영주권자 재입국 허가서 (Permanent Resident Re-Entry Permit)
- 노동허가증 (Employment Authorization Card)

# 배경

# (무늬 없는 단색배경)
















# 촬영각도

## (기울기 없이 수직으로 촬영)



#### BLUECUBE

## 크기

### 별첨의 TEMPLATE 사용

(파란색 가이드선은 보이게 빨간색 가이드선은 보이지 않게 촬영)

















# 밝기

## (적당한 노출로 내용이 잘 보이도록 촬영)

















#### BLUECUBE

# 원본유지

## (임의로 내용 변경 금지)







